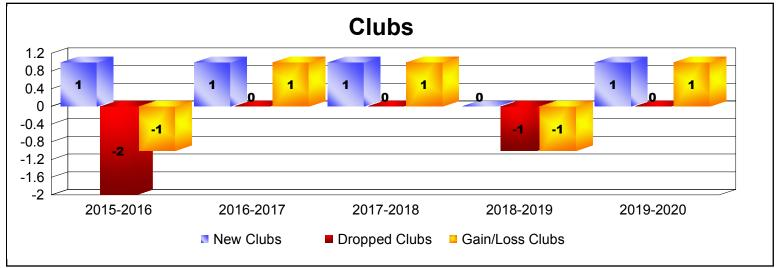
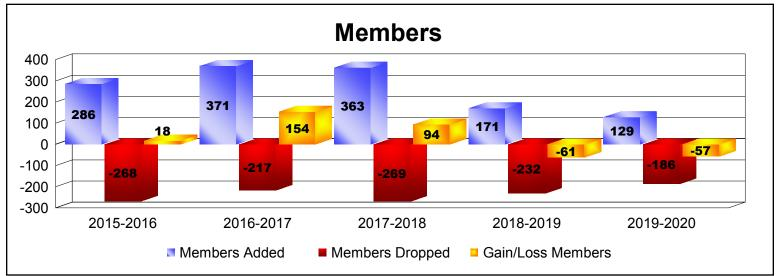
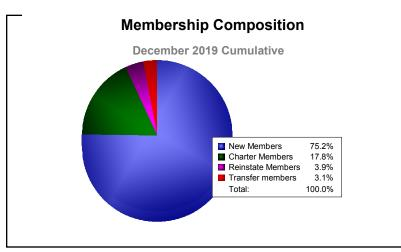
District LD 7

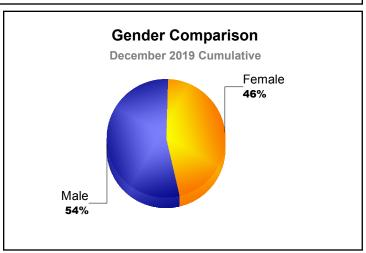
As of December 2019 Cumulative

Year	New Clubs	Dropped Clubs	Gain/ Loss Clubs	New Members	Charter Members	Reinstate Members	Transfer Members	Total Member Added	Total Members Dropped	Gain/ Loss Members
2015-2016	1	-2	-1	235	21	25	5	286	-268	18
2016-2017	1	0	1	293	60	15	3	371	-217	154
2017-2018	1	0	1	327	25	6	5	363	-269	94
2018-2019	0	-1	-1	166	3	0	2	171	-232	-61
2019-2020	1	0	1	97	23	5	4	129	-186	-57
Average	1	-1	0	224	26	10	4	264	-234	30









MBR0065 Page 1 of 1 1/6/2020 4:32:11AM